
HOW TO REGISTER



i-Source | Supplier Manual

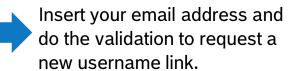
Request username





Password Link Reques	t	
* Email		
* Username		
Forgot Username		
	Cancel	Submit






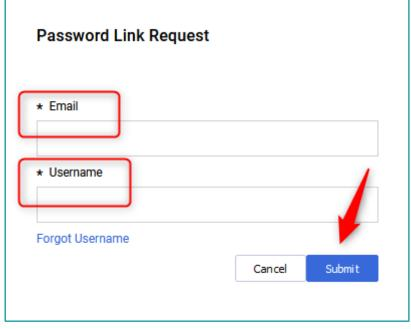


i-Source | Supplier Manual

Request password







Put in your email address and your username, then submit to receive an email with a link to define a new password.



QUESTIONS OR DO YOU NEED SUPPORT?

i-Source | Supplier Manual

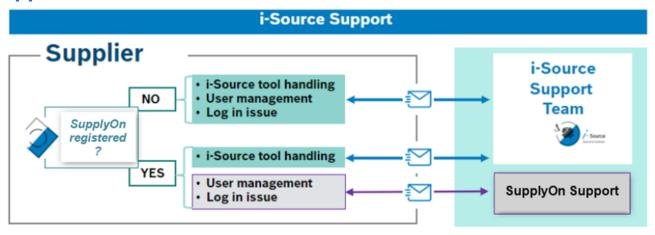
Questions & Support



Training documents you can find here in the Download Center



Support



i-Source Support: i-source.supportteam@de.bosch.com

Exception: SupplyOn registered suppliers contact for <u>User</u> management and <u>Login issues</u> the <u>SupplyOn Support</u>

